

Kenora Police Services Board Regular Meeting Agenda

Wednesday, September 29, 2021 1:00 p.m. City Hall Council Chambers

- 1. Roll Call
- 2. Declarations of Pecuniary Interest
- 3. Approval of the Agenda Resolution #1
- 4. Presentations/Delegations
- 5. Minutes of the Previous Meeting(s) Resolution #2
 - Regular Kenora Police Services Board June 24, 2021
- 6. Business Arising from Minutes (Outstanding Items)
- 7. Receipt of Correspondence Resolution #3
 - ➤ May 13 OAPSB Detachment Board Composition
 - ➤ June 9 S. Dias OAPSB follow up
 - ▶ June 24 S. Dias Criminal Record Checks
 - ➤ July 26 OAPSB IOP Advisor Updates
 - August 10 OAPSB OAPSB Comments Ontario Police Arbitration and Adjudication Commission Proposed Regulation
 - September 2 J. Duggan Body Worn Camera
- 8. New Business
 - Strategic Planning Process
 - OAPSB Conference Discussion
- 9. Detachment Commander's Report Resolution #4
 - ➤ June, July and August 2021 Statistical Information
- 10. Next Meeting Date
 - ➤ October 28, 2021 @ 9:00 a.m. City Hall Council Chambers or virtual
- **11**. **Adjournment –** Resolution #5

That in accordance with Subsection 35(4) of the Police Services Act, authorization is now given for the Police Services Board to adjourn to a closed session under section:

- (b) Intimate financial or personal matters (1 item)
- 12. Reconvene to Open Session
- **13**. **Adjournment –** Resolution #6



Kenora Police Services Board Regular Meeting Minutes

Thursday, June 24, 2021 9:00 a.m. Virtual Attendance

Due to the COVID-19 Pandemic, the Board met electronically as permitted by the Provincial Emergency order. Citizens and our media partners are encouraged to view the recorded meeting at:

https://video.isilive.ca/kenora/2021-06-24-PSB.mp4.html

Present: S. Dias, Board Chair D. Reynard, Member

W. Van Belleghem, Member A. Poirier, Member

D. Canfield, Member H. Pihulak, Board Secretary

J. Duggan, OPP Detachment Commander

Declarations of Pecuniary Interest

There were none declared.

Approval of the Agenda - Resolution #1

Moved by A. Poirier, Seconded by D. Reynard & Carried: -

That the agenda of the Regular Kenora Police Services Board for the June 24, 2021 meeting be hereby approved as presented.

Presentations/Delegations

None

Minutes of the Previous Meeting(s) – Resolution #2

Moved by A. Poirier, Seconded by W. Van Belleghem & Carried: -

That the minutes of the last regular meeting of the Kenora Police Services Board held April 27, 2021 be confirmed as written and circulated.

Business Arising from Minutes (Outstanding Items)

Receipt of Correspondence – Resolution #3

Moved by W. Van Belleghem, Seconded by D. Reynard & Carried: -

That the following correspondence be hereby received by the Kenora Police Services Board:

- ➤ May 3 OAPSB Proposed Regs under the CSPA
- ➤ May 5 OAPSB Update Detachment Board Execution

New Business

Strategic Plan - It is important because of Police Services Act and will provide a basis of service expectations for the board going forward. We need to get something in place to help us going forward. The Board supports moving forward as strategic plans are important for organizations and provide guiding principles.

Dave would like to see a separate discussion at the September Board meeting on the OAPSB conference.

Detachment Commander's Report – Resolution #4

Moved by D. Reynard, Seconded by D. Canfield & Carried: -

That the Kenora Police Services Board hereby accepts the Kenora OPP April and May 2021 monthly reports as presented.

Discussion: Detachment Commander Duggan reviewed the April 2021 monthly report statistics with the Board. They were very tied up with the border closure and lots of officers tied up with that border closure. He received many media calls regarding the costs associated are available through FOI requests. Officers were all on overtime and brought in from Southern Ontario to cover. Summer is officially upon us and calls for service are increasing. They are staffing up during peak periods and times. Marine patrols are out now and typically they register approximately 200 Sea Doo's per year and this year they have registered almost 400. Have noticed it with Sea Doo's, kayaks, paddle boards and are present on the lakes and waterways. They have 10 officers and are scheduled shifts not designated staff to these units but trained officers to the unit. The marine operators are scheduled 24/7 and have access to boats at all times but not always in the water. If they get a call for service there is an officer who can respond. They have 5 boats available to them.

To honour the days of the old paper tickets, they are moving to e-tickets now. Have to do training to the new e-ticketing system. Expect foot patrol hours to go up dramatically. Wants to see the hours higher. Talked about benefits of foot patrol and the public interaction. It's about the interaction with the public. If you are walking you are likely to engage with them. Makwa Patrol is out steady almost 24/7 and huge help for OPP. They call them regularly and will see calls for service is down and the officers are using the Makwa Patrol quite often and very beneficial for them.

Calls for April were 1,359 and May 1,550 calls for service. There is a decrease in sexual assault. The one robbery was through a local business in downtown Kenora is in custody. Property crimes are still unlocked buildings and sheds. Theft unders if the public would keep things locked we would be in better shape with these events. There are more vehicle collisions and the fatal was on Hwy 71 near Sioux Narrows. Cruiser patrol hours 563.75 and foot patrol hours were 82 in April.

May report for theft over has increased those are mostly related to one person who has been identified and CSU is working on this. It is related to boats, motors, vehicles and working on it. A lot of theft under's in May from LCBO, bikes being stolen and wallets from unlocked vehicles. Typically they have a security guard that works in summer months

going to check in and see what doing with that for summer months. Drug crimes are a direct result of projects they are working on. Clearance rates are all above normal and the Northwest region clearance rates are best in the province. 10 impaired in May which has increased. 544 cruiser patrol hours in May and 95.25 foot patrol hours. Jeff will report marine patrol hours at a later date. The ATV patrol are specific trained officers who are trained and are primarily used to patrol the tent city areas.

Next Meeting Date

➤ September 30, 2021 @ 9:00 .m. City Hall Council Chambers

Adjourn to Closed Session – Resolution #5

Moved by D. Canfield, Seconded by W. Van Belleghem & Carried: -

That in accordance with Subsection 35(4) of the Police Services Act, authorization is now given for the Police Services Board to adjourn to a closed session at 9:50 a.m. under section:

(b) Intimate financial or personal matters (1 item)

Reconvene & Adjournment – Resolution #6

Moved by W. Van Belleghem, Seconded by A. Poirier & Carried: -

That the Board reconvenes to its open session at 9:57 a.m. with no reports from its closed session; and further

That the Regular Kenora Police Services Board meeting be hereby adjourned at 9:57 a.m.



Kenora Detachment 350 Hwy 17A Kenora, On, P9N 3X7 807-548-5534

Inspector Jeffrey P. Duggan Detachment Commander

Report to Kenora Police Services Board

June
July
August
2021

Financial:

See MPB Financial Report

Policing Annual Costs:

Actual Costs – 2011	\$ 6,171,359.00
Actual Costs – 2012	\$ 5,882,408.00
Actual costs – 2013	\$ 5,917,335.00
Actual costs – 2014	\$6,712,397.00
Actual Costs – 2015	\$6,464,472.00
Actual Costs – 2016	\$6,047,978.00
Actual cost – 2017	\$5,631,454.00
Actual Costs – 2018	\$5,813,375.00
Actual Costs – 2019	\$6,150,401.00
Estimated Costs – 2020	\$6,076,558.00
Actual Costs – 2020	\$ 5,991,453.00
Estimated Costs – 2021	\$6,471,490.00

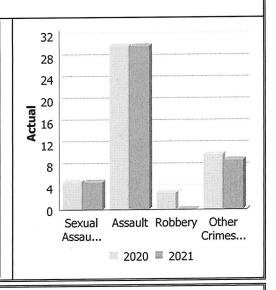
Operations:

Total Number of Calls for Service:

June
1504
July
1653
August
1743

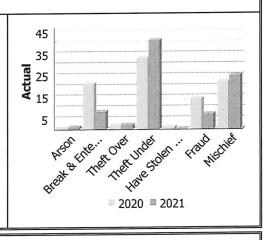
Police Services Board Report for Kenora PSB Report June 2021 RMS Records Management System June - 2021

Violent Crime	Violent Crime										
Actual		Jun	е	Year to Date - June							
	2020	2021	% Change	2020	2021	% Change					
Murder	0	0		0	0						
Other Offences Causing Death	0	0	-	0	0						
Attempted Murder	0	0	-	0	0						
Sexual Assault	5	5	0.0%	34	24	-29.4%					
Assault	30	30	0.0%	143	161	12.6%					
Abduction	0	0		3	0	-100.0%					
Robbery	3	0	-100.0%	6	4	-33.3%					
Other Crimes Against a Person	10	9	-10.0%	43	40	-7.0%					
Total	48	44	-8.3%	229	229	0.0%					



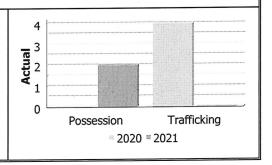
Property Crime

Actual		Jun	е	Year	to Dat	e - June
*	2020	2021	%	2020	2021	%
			Change			Change
Arson	0	1	1	1	2	100.0%
Break & Enter	21	8	-61.9%	66	50	-24.2%
Theft Over	2	2	0.0%	25	11	-56.0%
Theft Under	33	41	24.2%	178	234	31.5%
Have Stolen Goods	1	0	-100.0%	7	8	14.3%
Fraud	14	7	-50.0%	54	36	-33.3%
Mischief	22	25	13.6%	89	105	18.0%
Total	93	84	-9.7%	420	446	6.2%



Drug Crime

Actual		Jun	e	Year to Date - June			
	2020	2021	% Change	2020	2021	% Change	
Possession	0	2		19	16	-15.8%	
Trafficking	4	0	-100.0%	15	4	-73.3%	
Importation and Production	0	0		0	0		
Total	4	2	-50.0%	34	20	-41.2%	



Clearance Rate

Detachment: 2F - KENORA Location code(s): 2F00 - KENORA Area code(s): 2008 - Kenora

Data source date:

2021/09/25

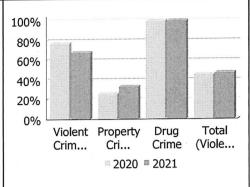
Report Generated by:Duggan, Jeffrey

Report Generated on: 28-Sep-21 10:46:02 AM

PP-CSC-Operational Planning-4300

Police Services Board Report for Kenora PSB Report June 2021 RMS Records Management System June - 2021

Clearance Rate		June		Year to Date - June			
	2020	2021	Difference	2020	2021	Difference	
Violent Crime	77.1%	68.2%	-8.9%	72.9%	77.3%	4.4%	
Property Crime	25.8%	33.3%	7.5%	28.3%	35.2%	6.9%	
Drug Crime	100.0%	100.0%	0.0%	82.4%	85.0%	2.6%	
Total (Violent, Property & Drug)	45.2%	47.4%	2.2%	47.1%	51.8%	4.7%	



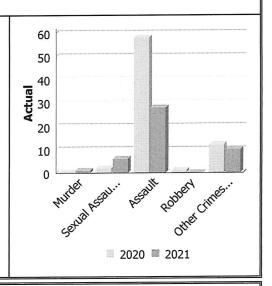
Data contained within this report is dynamic in nature and numbers will change over time as the Ontario Provincial Police continue to investigate and solve crime.

Data Utilized

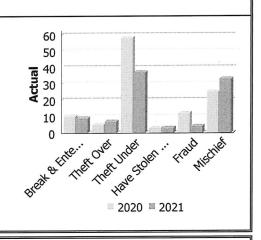
- Major Crimes
- Niche RMS All Offence Level Business Intelligence Cube

Police Services Board Report for Kenora PSB Report July 2021 RMS Records Management System July - 2021

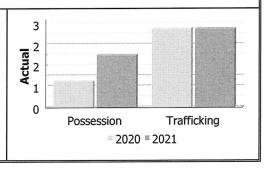
Violent Crime										
Actual		July	/	Year to Date - July						
	2020 2021 % Change			2020	2021	% Change				
Murder	0	1		0	1					
Other Offences Causing Death	0	0		0	0					
Attempted Murder	0	0		0	0					
Sexual Assault	2	6	200.0%	36	30	-16.7%				
Assault	58	28	-51.7%	201	189	-6.0%				
Abduction	0	0		3	0	-100.0%				
Robbery	1	0	-100.0%	7	4	-42.9%				
Other Crimes Against a Person	12	10	-16.7%	55	50	-9.1%				
Total	73	45	-38.4%	302	274	-9.3%				



Property Crime Year to Date - July **Actual** July 2020 2021 2020 2021 % Change Change Arson 0 0 1 2 100.0% Break & Enter 9 76 10 -10.0% 59 -22.4% Theft Over 5 7 -40.0% 40.0% 30 18 58 Theft Under 37 -36.2% 236 271 14.8% 3 3 10 10.0% Have Stolen Goods 0.0% 11 Fraud 12 4 -66.7% 66 40 -39.4% Mischief 25 33 114 138 21.1% 32.0% Total 113 93 -17.7% 533 539 1.1%



Drug Crime					v.		
Actual		July	,	Year to Date - July			
	2020	2021	% Change	2020	2021	% Change	
Possession	1	2	100.0%	20	18	-10.0%	
Trafficking	3	3	0.0%	18	7	-61.1%	
Importation and Production	0	0	-	, 0	0		
Total	4	5	25.0%	38	25	-34.2%	



Detachment: 2F - KENORA **Location code(s):** 2F00 - KENORA **Area code(s):** 2008 - Kenora

Data source date: 2021/09/25

Report Generated by:Duggan, Jeffrey

Report Generated on: 28-Sep-21 10:47:31 AM PP-CSC-Operational Planning-4300

Police Services Board Report for Kenora PSB Report July 2021 RMS Records Management System July - 2021

Clearance Rate	1			Y					- 11		e e
Clearance Rate		July		Yea	ar to Date	e - July	A				
	2020	2021	Difference	2020	2021	Difference	80% 60%				
Violent Crime	67.1%	71.1%	4.0%	71.5%	76.3%	4.8%	40%				
Property Crime	27.4%	35.5%	8.0%	28.1%	35.2%	7.1%	20%				
Drug Crime	75.0%	80.0%	5.0%	81.6%	84.0%	2.4%	0%	Violent Crim	Property Cri	Drug Crime	Total (Viole
Total (Violent, Property & Drug)	44.0%	50.7%	6.7%	46.4%	51.6%	5.2%		CIIII	≈ 2020 [‡]		(viole

Data contained within this report is dynamic in nature and numbers will change over time as the Ontario Provincial Police continue to investigate and solve crime.

Data Utilized

- Major Crimes
- Niche RMS All Offence Level Business Intelligence Cube

Detachment: 2F - KENORA **Location code(s):** 2F00 - KENORA **Area code(s):** 2008 - Kenora

Data source date:

2021/09/25

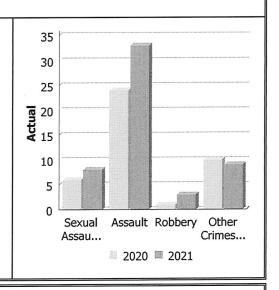
Report Generated by:Duggan, Jeffrey

Report Generated on: 28-Sep-21 10:47:31 AM PP-CSC-Operational Planning-4300

Police Services Board Report for Kenora PSB Report August 2021 RMS **Records Management System**

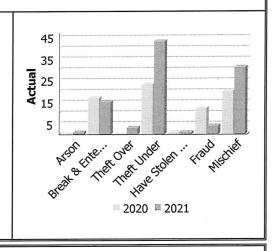
August - 2021

Violent Crime						
Actual		Augu	st	Year to Date - August		
	2020	2021	% Change	2020	2021	% Change
Murder	0	0		0	1	
Other Offences Causing Death	0	0		0	0	
Attempted Murder	0	0		0	0	
Sexual Assault	6	8	33.3%	42	38	-9.5%
Assault	24	33	37.5%	225	222	-1.3%
Abduction	0	0		3	0	-100.0%
Robbery	1	3	200.0%	8	7	-12.5%
Other Crimes Against a Person	10	9	-10.0%	65	59	-9.2%
Total	41	53	29.3%	343	327	-4.7%



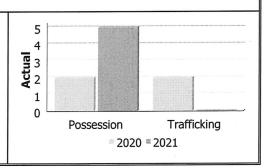
Property Crime

Actual		Augu	ıst	Year to Date - August		
	2020 2021 % Change			2020	2021	% Change
Arson	0	1	-	1	3	200.0%
Break & Enter	17	15	-11.8%	93	74	-20.4%
Theft Over	0	3	-	30	21	-30.0%
Theft Under	23	43	87.0%	259	314	21.2%
Have Stolen Goods	1	1	0.0%	11	12	9.1%
Fraud	12	4	-66.7%	78	44	-43.6%
Mischief	20	31	55.0%	134	169	26.1%
Total	73	98	34.2%	606	637	5.1%



Drug Crime

Actual		Augu	ıst	Year to Date - August			
	2020 2021 % Change			2020	2021	% Change	
Possession	2	5	150.0%	22	23	4.5%	
Trafficking	2	0	-100.0%	20	7	-65.0%	
Importation and Production	0	0		0	0	-	
Total	4	5	25.0%	42	30	-28.6%	



Detachment: 2F - KENORA Location code(s): 2F00 - KENORA Area code(s): 2008 - Kenora

Data source date:

2021/09/25

Report Generated by: Duggan, Jeffrey

Report Generated on: 28-Sep-21 10:53:19 AM

PP-CSC-Operational Planning-4300

Police Services Board Report for Kenora PSB Report August 2021 RMS Records Management System August - 2021

Clearance Rate						f.	_				
Clearance Rate		August		Year	to Date -	August	80%		manu. Anninome presenta	Control I	
	2020	2021	Difference	2020	2021	Difference	70% 60% 50%				
Violent Crime	68.3%	71.7%	3.4%	71.1%	75.5%	4.4%	40% 30%				
Property Crime	26.0%	33.7%	7.6%	27.9%	35.0%	7.1%	20% 10%				
Drug Crime	75.0%	60.0%	-15.0%	81.0%	80.0%	-0.9%	0%	Violent Crim	Property Cri	Drug Crime	Total (Viole
Total (Violent, Property & Drug)	45.7%	48.8%	3.1%	46.3%	51.1%	4.8%		Cilili	2020		(*1010

Data contained within this report is dynamic in nature and numbers will change over time as the Ontario Provincial Police continue to investigate and solve crime.

Data Utilized

- Major Crimes
- Niche RMS All Offence Level Business Intelligence Cube

Detachment: 2F - KENORA Location code(s): 2F00 - KENORA Area code(s): 2008 - Kenora

Data source date:

2021/09/25

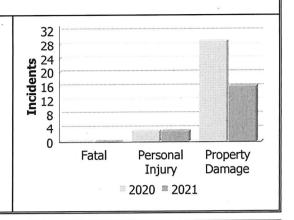
Report Generated by:Duggan, Jeffrey

Report Generated on: 28-Sep-21 10:53:19 AM PP-CSC-Operational Planning-4300

Police Services Board Report for Kenora Police Services Board Report June 2021 CRS Collision Reporting System June - 2021

ì	Motor	Vahicla	Collisions	hy Type	
I	MOTOR	venicie	Collisions	by Type	

#.						
Incidents		Jun	е	Year	to Da	te - June
	2020	2021	%	2020	2021	%
			Change			Change
Fatal	0	0	-	0	2	
Personal Injury	3	3	0.0%	10	14	40.0%
Property Damage	29	16	-44.8%	133	102	-23.3%
Total	32	19	-40.6%	143	118	-17.5%



0

Fatalities in Detachment Area

Incide	ents	ă (i	T			Jun	ie		Υe	Year to Date - June			
				2020	0	2021	% Cl	nange	2020	202	1	% Change	е
Motor Vehicle Collision	Fatal Incid	Fatal Incidents				0			0		2		
	Alcohol Re	Alcohol Related			0	0			0		0		
Off-Road Vehicle	Fatal Incid	Fatal Incidents				0			0		0		
	Alcohol Re	Alcohol Related				0			0		0		
Motorized Snow Vehicle	Fatal Incid	ents			0	0			0		0		
	Alcohol Re	lated			0	0			0	N.	0		
Persons Killed				June	=				Year t	o Date	e - :	June	
V		2020 20				% Char	ige	2020	202	21	9	% Change	
Motor Vehicle Collision		. 0		0				(2			
Off-Road Vehicle		0		0				(0			

Detachment: 2F - KENORA **Location code(s):** 2F00-KENORA

Motorized Snow Vehicle

Data source date: 2021/09/27

Report Generated by:Duggan, Jeffrey

Report Generated on: 28-Sep-21 10:55:01 AM PP-CSC-Operational Planning-4300

Police Services Board Report for Kenora Police Services Board Report June 2021 CRS Collision Reporting System June - 2021

Primary Causal Fac	tors i	n Fat	al Moto	r Veh	icle C	ollisions	3			
Incidents	June			Year t	to Date	e - June		_	L	
	2020	2021	% Change	2020	2021	% Change		5		
Speeding as a contributing factor	0	0	0	0	1	0				
Where alcohol is involved	0	0	0	0	0	0		Incidents 5 2	<i>,</i>	
Wildlife as a contributing factor	0	0	0	0	0	0		1	,	
Inattentive driver as a contributing factor	0	0	0	0	1	0		0	ding	Archol widife
Persons Killed	June			Year t	to Date	e - June		4	Ages .	AICE WITH OFFICE F
	2020	2021	% Change	2020	2021	% Change				Indite
Seatbelt as a contributing factor	0	0	0	0	2	0				2020 2021

Data Utilized

- SQL online application reporting system OPP CRS 2.3.09
- Collision Reporting System Business Intelligence Cube

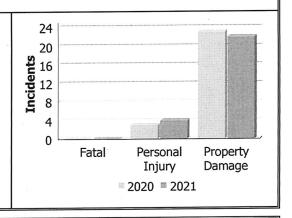
Detachment: 2F - KENORA Location code(s): 2F00-KENORA

Data source date: 2021/09/27

Police Services Board Report for Kenora Police Services Board Report July 2021 CRS **Collision Reporting System** July - 2021

Motor Vehicle	Collisions	by	Type
----------------------	-------------------	----	-------------

	July	У	Yea	r to Da	te - July
2020	2021	%	2020	2021	%
		Change			Change
0	0	-	0	2	
3	4	33.3%	13	18	38.5%
23	22	-4.3%	156	124	-20.5%
26	26	0.0%	169	144	-14.8%
	0 3 23	2020 2021 0 0 3 4 23 22	Change 0 0 3 4 33.3% 23 22 -4.3%	2020 2021 % Change 2020 Change 0 0 0 3 4 33.3% 13 23 22 -4.3% 156	2020 2021 % Change 2020 2021 0 0 0 2 3 4 33.3% 13 18 23 22 -4.3% 156 124



Fatalities in Detachment Area

Incie	dents				J	ıly		Y	ear to	Date - July	
,				2020 2021 % Change			nange	2020	2021	% Cha	nge
Motor Vehicle Collision	Fatal Incid	Fatal Incidents) (0		2	
	Alcohol Re	Alcohol Related) (0		0	
Off-Road Vehicle	Fatal Incid	ents		() (0		0 .	
	Alcohol Re	Alcohol Related) (0		0	
Motorized Snow Vehicle	Fatal Incid	Fatal Incidents) (0		0	
	Alcohol Re	lated) (0		0	
Persons Killed				July				Year t	to Date	e - July	
9		2020	202	1	% Cha	ange	2020	202	21	% Chang	je
Motor Vehicle Collision	0			0				0	2		
Off-Road Vehicle		0						0	0		
Motorized Snow Vehicle		0		0				0	0		

Detachment: 2F - KENORA Location code(s): 2F00-KENORA

Data source date: 2021/09/27

Police Services Board Report for Kenora Police Services Board Report July 2021 CRS Collision Reporting System July - 2021

					July -	2021		
Primary Causal Fac	tors i	in Fat	al Moto	r Veh	icle C	collisions	5	
Incidents	July			Year t	to Date	e - July		r v
	2020	2021	% Change	2020	2021	% Change		5
Speeding as a contributing factor	0	0	0	0	1	0		
Where alcohol is involved	0	0	0	. 0	0	0		Incidents 3
Wildlife as a contributing factor	0	0	0	0	0	0		1
Inattentive driver as a contributing factor	0	0	0	0	1	0		Speeding Archol wildlife Trattertive Dr
Persons Killed	July			Year t	to Date	e - July		Speet All Mit white
	2020	2021	% Change	2020	2021	% Change		Indite
Seatbelt as a contributing factor	0	0	0	0	2	0		2020 2021

Data Utilized

- SQL online application reporting system OPP CRS 2.3.09
- Collision Reporting System Business Intelligence Cube

Detachment: 2F - KENORA **Location code(s):** 2F00-KENORA **Data source date:**

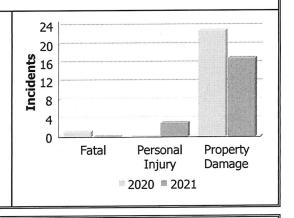
2021/09/27

Report Generated by:Duggan, Jeffrey

Report Generated on: 28-Sep-21 10:55:44 AM PP-CSC-Operational Planning-4300

Police Services Board Report for Kenora Police Services Board Report August 2021 CRS Collision Reporting System August - 2021

Incidents		Augu	ıst	Year to Date - August				
	2020	2021	%	2020	2021	%		
	III.		Change			Change		
Fatal	1	0	-100.0%	1	2	100.0%		
Personal Injury	0	3		13	21	61.5%		
Property Damage	23 17		-26.1%	179	141	-21.2%		
Total	24	20	-16.7%	193	164	-15.0%		



0

0

Fatalities in Detachment Area

Incide	ents			,	Aug	ust		Yea	ar to Da	te - August
					2021	% Ct	nange	2020	2021	% Change
Motor Vehicle Collision	Fatal Incid	ents		1	0	-1	100.0%	1	2	100.0%
1	Alcohol Re	lated		1	0	-1	100.0%	1	0	-100.0%
Off-Road Vehicle	Fatal Incid	Fatal Incidents						0	0	
	Alcohol Re		0	0			0	0		
Motorized Snow Vehicle	Fatal Incid	ents		0	0			0	0	
	Alcohol Re	lated		0	0			0		
Persons Killed			P	August				Year to Date		August
2020 20					% Char	ange 2020		202	21	% Change
Motor Vehicle Collision 1					-1	00.0%		1	2	100.0%

0

0

0

0

Detachment: 2F - KENORA Location code(s): 2F00-KENORA

Data source date: 2021/09/27

Off-Road Vehicle

Motorized Snow Vehicle

Report Generated by:Duggan, Jeffrey

Report Generated on: 28-Sep-21 10:56:26 AM PP-CSC-Operational Planning-4300

Police Services Board Report for Kenora Police Services Board Report August 2021 CRS Collision Reporting System August - 2021

August - 2021								
Primary Causal Factors in Fatal Motor Vehicle Collisions								
Incidents	Augus	st		Year t	to Date	e - August		
, , , , , , , , , , , , , , , , , , ,	2020	2021	% Change	2020	2021	% Change		5 4
Speeding as a contributing factor	0	0	0	0	1	0		
Where alcohol is involved	0	0	0	0	. 0	0		Lucidents 3
Wildlife as a contributing factor	0	0	0	0	0	0		1
Inattentive driver as a contributing factor	0	0	0	0	1	0		Speeding Auchol Wildlife Ir.
Persons Killed	Augus	st		Year t	to Date	e - August		Speec Mic Mill Rive
	2020	2021	% Change	2020	2021	% Change		Indite.
Seatbelt as a contributing factor	0	0	0	0	2	0		2020 2021

Data Utilized

- SQL online application reporting system OPP CRS 2.3.09
- Collision Reporting System Business Intelligence Cube

Detachment: 2F - KENORA **Location code(s):** 2F00-KENORA

Data source date: 2021/09/27

7707
June
131

Police Services Board Report for Kenora (2F00)

Integrated Court Offence Network
June to Aug - 2021

33 CDSA 57



Year to Date - Aug 2020 2021 % Change 207 378 82.697 -1 18 -17 207 21 50 50
 June to Aug - 2021

 020
 2021
 % Change

 65
 196
 20.15%

 9
 33.3%

 23
 34
 47.8%

 7
 4
 -42.9%
 Traffic Related Charges 2020 Offence Count Speeding Seatbelt Distracted Impaired

Integrated Court Offence Network data is updated on a monthly basis; Data could be as much as a month and a half behind

Data Utilized
Ministry of Attorney General, Integrated Court Offence Network
Integrated Court Offence Network Business Intelligence Cube

Detachment:	2F00
Data Source Date:	28-Sep-21
Report Generated On:	28-Sep-21
Report Generated By	K. Walford

Police Services Board Report for Kenora PSB Report Caoc June 2021 2021/Jun

Public Complaints	
Policy	0
Service	0
Conduct	0 .

Date information collected from Professional Standards Bureau Commander Reports: 2021-09-28 **Data Source**

Ontario Provincial Police, Professional Standards Bureau Commander Reports

- Includes all public policy, service and conduct complaints submitted to the Office of the Independent Police Review Director (OIPRD)

Secondary Employment

Daily Activity Reporting Patrol Hours						
Total Hours	2021/Jun					
Number of Cruiser Patrol Hours	417.50					
Number of Motorcycle Patrol Hours	0.00					
Number of Marine Patrol Hours	6.00					
Number of ATV Patrol Hours	0.00					
Number of Snowmobile Patrol Hours	0.00	7				
Number of Bicycle Patrol Hours	0.00					
Number of Foot Patrol Hours	140.25					
Number of School Patrol Hours	0.00					

Data source (Daily Activity Reporting System) date: 2021/09/25

Detachment: 2F - KENORA

Location code(s): 2F00 - KENORA

Area code(s): 2008 - Kenora (old association)

Police Services Board Report for Kenora PSB Report Caoc July 2021 2021/Jul

Public Complaints	
Policy	0
Service	0
Conduct	0

Date information collected from Professional Standards Bureau Commander Reports: 2021-09-28 **Data Source**

Ontario Provincial Police, Professional Standards Bureau Commander Reports

- Includes all public policy, service and conduct complaints submitted to the Office of the Independent Police Review Director (OIPRD)

Secondary Employment

Daily Activity Reporting Patrol Hours						
Total Hours	2021/Jul					
Number of Cruiser Patrol Hours	482.75					
Number of Motorcycle Patrol Hours	0.00					
Number of Marine Patrol Hours	16.25					
Number of ATV Patrol Hours	0.00					
Number of Snowmobile Patrol Hours	0.00					
Number of Bicycle Patrol Hours	0.00					
Number of Foot Patrol Hours	230.50					
Number of School Patrol Hours	0.00					

Data source (Daily Activity Reporting System) date: 2021/09/25

Detachment: 2F - KENORA

Location code(s): 2F00 - KENORA

Area code(s): 2008 - Kenora (old association)

Police Services Board Report for Kenora PSB Report Caoc August 2021 2021/Aug

Public Complaints	
Policy	0
Service	0
Conduct	0

Date information collected from Professional Standards Bureau Commander Reports: 2021-09-28 **Data Source**

Ontario Provincial Police, Professional Standards Bureau Commander Reports

- Includes all public policy, service and conduct complaints submitted to the Office of the Independent Police Review Director (OIPRD)

Secondary Employment

Daily Activity Reporting Patrol Hours						
Total Hours	2021/Aug					
Number of Cruiser Patrol Hours	376.25					
Number of Motorcycle Patrol Hours	0.00					
Number of Marine Patrol Hours	6.00					
Number of ATV Patrol Hours	0.00					
Number of Snowmobile Patrol Hours	0.00					
Number of Bicycle Patrol Hours	0.00					
Number of Foot Patrol Hours	155.25					
Number of School Patrol Hours	1.00					

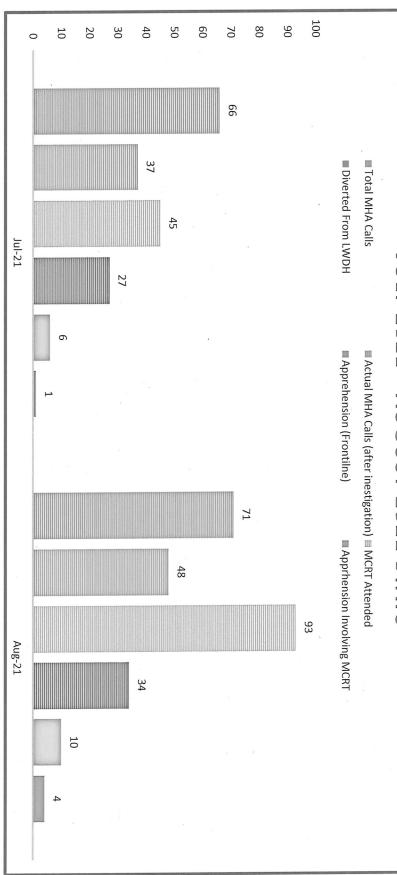
Data source (Daily Activity Reporting System) date: 2021/09/25

Detachment: 2F - KENORA

Location code(s): 2F00 - KENORA

Area code(s): 2008 - Kenora (old association)





Stats are subject to change as some occurrences need revisions

TOTAL MHA CALLS – Calls reported to police as a Mental Health Call

ACTUAL MIHA CALLS - After police investigation these calls were determined to be mental health related

MCRT ATTENDED - MCRT attend calls for service originated as mental health calls

DIVERTED FROM LWDH — All MHA calls diverted from the hospital emergency room

APPREHENSION (FRONTLINE) - Mental health calls resulting in apprehension by front line member (Not MCRT)

APPREHENSION INVOLVING MICRT - Mental health calls resulting in apprehension by MICRT



Report created on 20 Occurrences between 2021/07/01 00:00 and 20

Compliance

Breaks down the number of occurrences with a Mental Health UCR code present vs. the number of occurrences with a BMHS form present.

Region/Detachment	Occs w/ MH UCR Code where contact made	occs w/ MH UCR Code where NO contact made (8529.0020)		Occs w/ Complete BMHS Forms	BMHS Compliance (excludes empty forms and occurrences with made)	
2F	36	0	0	34	94%	

Police Action

Counts the number of times each police action is taken.

Region/Detachment	Voluntary Escort to Hospital	Involuntary Apprehension	Apprehension Under Existing Order	Diversion/Referral	Charges Pending
2F	4/34 (11.76%)	4/34 (11.76%)	0/34 (0.00%)	10/34 (29.41%)	5/34 (14.71%)

Indicators of Disordered Thought and Violence

Counts each 'Indicator of Disordered Thought' and 'Violence' exhibted in the last 24 hours, displaying the five most frequent.

Region/Detachment	Most Frequent	Second Most Frequent	Third Most Frequent	Fourth Most Frequent	Fifth N
2F	Abnormal thought process (17/34) (50.00%)	Irritability (14/34) (41.18%)	Intoxication by drug or alcohol (13/34) (38.24%)	Socially inappropriate or disruptive behaviour (10/34) (29.41%)	Delu

Previous Police Contact - Last 30 Days

Region/Detachment	No Contact	Any Contact, No Mental Health Apprehension	Any Contact, Mental Health Apprehension	Unspecifie
2F	14/34	16/34 (47.06%)	3/34 (8.82%)	1/3 (2.94

Time in Emergency Department

Totals the amount of time officers spent in the hospital emergency department.

Region/Detachment	Number of Forms with a Valid Arrival and Release Time	Total Time in Emergency Department	Mean Time in Emergency Departm
2F	7	0 days, 12:51	01:50

Disposition Following Psychiatric Assessment

Total counts of dispositions following a psychiatric assessment.

Region/Detachment	Admitted	Released	Unspecified/Invalid
2F	3/34	2/34	29/34
	(8.82%)	(5.88%)	(85.29%)

Raw Data Listing (hide)

A listing of all occurrences that have either a Mental Health UCR code, or a BMHS form present.

Occurrence #	Occurrence Type	Reported Time	Clearance Status	Clearance Date	Duty	Area	Reporting Officer	Compliant	Has BMHS?	BMHS Blank?	Arrival Time	Release Time
E210297532	Attempt or threat of suicide	2021/07/01 05:27	Complete - solved (non-criminal)	2021/07/01	2F00	2008	#14997 SMITH, D.	Yes	<u>Yes</u>		-	-
210299961	Mental health act	2021/07/01 13:12	Complete - solved (non-criminal)	2021/07/01	2F00	2008	#14921 YORKE, A.	Yes	<u>Yes</u>	******************	14:50	16:21
E210308054	Mental health act	2021/07/02 18:58	Complete - solved (non-criminal)	2021/07/02	2F00	2008	#14954 FULLER, C.	Yes	<u>Yes</u>		-	-
E210308650	Mental health act	2021/07/02 20:51	Complete - solved (non-criminal)	2021/07/17	2F00	2008	#15160 MOAKLER, M.	Yes	<u>Yes</u>		-	-
210309571	Attempt or threat of suicide	2021/07/03 01:35	Complete - solved (non-criminal)	2021/07/04	2F00	2008	#14954 FULLER, C.	Yes	Yes		-	-
210320136	Mental health act	2021/07/04 17:37	Complete - solved (non-criminal)	2021/07/04	2F00	2900	#15000 SPEAKMAN, F.	Yes	<u>Yes</u>		-	-
210320827	Mental health act	2021/07/04 19:48	Complete - solved (non-criminal)	2021/07/05	2F00	2141	#15206 BERKELMANS, D.	Yes	<u>Yes</u>		-	-
210323305	Mental health act	2021/07/05 11:30	Complete - solved (non-criminal)	2021/08/02	2F00	2008	#13069 MOULAND, S.	Yes	<u>Yes</u>		-	-
210324571	Attempt or threat of suicide	2021/07/05 15:35	Complete - solved (non-criminal)	2021/07/05	2F00	2008	#13069 MOULAND, S.	Yes	Yes		17:25	18:45
M21100655	Mental health act	2021/07/06 13:27	Complete - solved (non-criminal)	2021/08/15	2F00	2008	#13069 MOULAND, S.	Yes	Yes	***************************************		-
		2021/07/06										

210329585	Mental health act	17;21	Complete - solved (non-criminal)	2021/07/06	2F00	2008	#13069 MOULAND, S.	Yes	Yes		
210330693	Mental health act	2021/07/06 20:55	Complete - solved (non-criminal)	2021/07/07	2F00	2008	#13048 THOMSON, K.	Yes	<u>Yes</u>	21:11	22:36
210331161	Attempt or threat of suicide	2021/07/06 23:51	Unfounded	2021/07/29	2F00	2008	#12196 HALL, K.	Yes	<u>Yes</u>		-
210331363	Attempt or threat of suicide	2021/07/07 04:27	Complete - solved (non-criminal)	2021/07/08	2F00	2008	#15197 CARTER, N.	Yes	<u>Yes</u>	03:31	04:15
210333204	Mental health act	2021/07/07 14:53	Complete - solved (non-criminal)	2021/08/14	2F00	2008	#13069 MOULAND, S.	Yes	<u>Yes</u>		
210339290	Attempt or threat of suicide	2021/07/09 02:25	New		2F00	2008	#14416 TAMAN, J.	No			
210347672	Attempt or threat of suicide	2021/07/10 16:43	Complete - solved (non-criminal)	2021/07/10	2F00	2008	#14167 GILCHRIST, M.	Yes	<u>Yes</u>	17:45	23:00
210351209	Attempt or threat of suicide	2021/07/11 12:14	Cir other: CSC involved in other incidents	2021/08/26	2F00	2008	#8513 PINHEIRO, M.	No			
210352552	Mental health act	2021/07/11 17:06	Complete - solved (non-criminal)	2021/07/13	2F00	2008	#8513 PINHEIRO, M.	Yes	<u>Yes</u>	-	-
210366050	Mental health act	2021/07/14 15:16	Insufficient evidence to proceed	2021/07/15	2F00	2008	#15226 MCLEARY, H.	Yes	<u>Yes</u>		-
210384797	Mental health act	2021/07/18 11:35	Complete - solved (non-criminal)	2021/07/18	2F00	2008	#15000 SPEAKMAN, F.	Yes	<u>Yes</u>		
210390748	Mental health act	2021/07/19 14:32	Complete - solved (non-criminal)	2021/07/26	2F00	2008	#12910 JOHNSON, S.	Yes	<u>Yes</u>		-
210391680	Mental health act	2021/07/19 19:02	Complete - solved (non-criminal)	2021/07/19	2F00	2008	#15000 SPEAKMAN, F.	Yes	<u>Yes</u>		-
210396715	Attempt or threat of suicide	2021/07/20 21:32	Complete - solved (non-criminal)	2021/07/28	2F00	2008	#15673 KONOSKI, G.	No			
210405145	Mental health act	2021/07/22 17:11	Complete - solved (non-criminal)	2021/07/24	2F00	2008	#14892 PAYNE, R.	Yes	Yes	-	-
210409075	Person Well-Being Check [8863.0040]	2021/07/23 13:20	Complete - solved (non-criminal)	2021/07/26	2F00	2008	#12910 JOHNSON, S.	Yes	<u>Yes</u>	-	
210409960	Mental health act	2021/07/23 16:00	Complete - solved (non-criminal)	2021/07/23	2F00	2008	#14892 PAYNE, R.	Yes	<u>Yes</u>		
210413147	Mental health act	2021/07/24 09:02	Complete - solved (non-criminal)	2021/07/24	2F00	2008	#14954 FULLER, C.	Yes	<u>Yes</u>		
210423345	Mental health act	2021/07/26 12:37	Cir other: CSC committed to a mental health facility	2021/07/29	2F00	2008	#15673 KONOSKI, G.	Yes	<u>Yes</u>	11:43	13:45
210424838	Mental health act	2021/07/26 17:31	Complete - solved (non-criminal)	2021/08/14	2F00	2008	#13069 MOULAND, S.	Yes	<u>Yes</u>	-	-
210428370	Unwanted person [8546]	2021/07/27 14:31	Complete - solved (non-criminal)	2021/07/27	2F00	2008	#11388 HARKOF, L.	Yes	<u>Yes</u>		
210429749	Mental health act	2021/07/27 19:02	Insufficient evidence to proceed	2021/09/07	2F00	2008	#14957 HAZELTON, V.	Yes	<u>Yes</u>		-
210437691	Mental health act	2021/07/29 14:52	Complete - solved (non-criminal)	2021/08/09	2F00	2008	#15710 SCOTT, J.	Yes	<u>Yes</u>	15:16	15:50
210438706	Mental health act	2021/07/29 18:52	Complete - solved (non-criminal)	2021/07/29	2F00	2008	#14957 HAZELTON, V.	Yes	<u>Yes</u>	-	-
210439038	Person Well-Being Check [8863.0040]	·2021/07/29 21:15	Complete - solved (non-criminal)	2021/07/30	2F00	2008	#11388 HARKOF, L.	Yes	<u>Yes</u>		-
210441243	Attempt or threat of suicide	2021/07/30 11:05	Complete - solved (non-criminal)	2021/08/03	2F00	2008	#14997 SMITH, D.	Yes	<u>Yes</u>		-
210405831	Domestic dispute [8506]	2021/07/22 19:06	Complete - solved (non-criminal)	2021/07/22	2F30	2013	#12196 HALL, K.	Yes	<u>Yes</u>	-,	-

Designed by the OPP RMS/CDE Application Support Uni



Report created on 20 Occurrences between 2021/08/01 00:00 and 20

Compliance

Breaks down the number of occurrences with a Mental Health UCR code present vs. the number of occurrences with a BMHS form present.

Region/Detachment	Oces w/ MH UCR Code where contact made	Occs w/ MH UCR Code where NO contact made (8529.0020)	Occs w/ Empty BMHS Forms	Occs w/ Complete BMHS Forms	BMHS Compliance (excludes empty forms and occurrences wit made)
2F	46	0	0	45	98%

Police Action

Counts the number of times each police action is taken.

Region/Detachment	Voluntary Escort to Hospital 6/45	Involuntary Apprehension 9/45	Apprehension Under Existing Order 2/45 (4.44%)	Diversion/Referral 17/45 (37.78%)	Charges Pending 6/45 (13.33%)	
ZF .	(13.33%)	(20.00%)	(4.44%)	(37.7676)	(15/55/7)	

Indicators of Disordered Thought and Violence

Counts each 'Indicator of Disordered Thought' and 'Violence' exhibted in the last 24 hours, displaying the five most frequent.

Region/Detachment	Most Frequent	Second Most Frequent	Third Most Frequent	Fourth Most Frequent	Fifth Most Frequent
2F	Abnormal thought process (28/45)	Intoxication by drug or alcohol (25/45)	Irritability (20/45)	Pressure speech or racing thoughts (19/45)	Socially inappropriate or disruptive behavio
	(62.22%)	(55.56%)	(44.44%)	(42.22%)	(42.22%)

Previous Police Contact - Last 30 Days

Region/Detachment	No Contact	Any Contact, No Mental Health Apprehension	Any Contact, Mental Health Apprehension	Unspecifie
2F	14/45	25/45 (55.56%)	6/45 (13.33%)	0/4 (0.00

Time in Emergency Department

Totals the amount of time officers spent in the hospital emergency department.

Region/Detachment	Number of Forms with a Valid Arrival and Release Time	Total Time in Emergency Department	Mean Time in Emergency Departm
2F	13	1 day, 07:57	02:27

Disposition Following Psychiatric Assessment

Total counts of dispositions following a psychiatric assessment.

Region/Detachment	Admitted	Released	Unspecified/Invalid
2F	7/45	6/45 .	32/45
	(15.56%)	(13.33%)	(71.11%)

Raw Data Listing (hide)

A listing of all occurrences that have either a Mental Health UCR code, or a BMHS form present.

Occurrence #	Occurrence Type	Reported Time	Clearance Status	Clearance Date	Duty	Area	Reporting Officer	Compliant	Has BMHS?	BMHS Blank?	Arrival Time	Release Time
210458362	Attempt or threat of suicide	2021/08/02 10:36	Complete - solved (non-criminal)	2021/08/22	2F00	2008	#13069 MOULAND, S.	Yes	<u>Yes</u>		10:20	15:47
210459350	Attempt or threat of suicide	2021/08/02 12:11	Complete - solved (non-criminal)	2021/08/03	2F00	2008	#14921 YORKE, A.	Yes	Yes ,		-	-
210465027	Mental health act	2021/08/03 14:17	Complete - solved (non-criminal)	2021/08/22	2F00	2008	#13069 MOULAND, S.	Yes	<u>Yes</u>		-	-
210470045	Attempt or threat of suicide	2021/08/04 15:29	Unfounded	2021/08/22	2F00	2008	#13069 MOULAND, S.	Yes	<u>Yes</u>		-	-
210470136	Mental health act	2021/08/04 15:45	Complete - solved (non-criminal)	2021/08/22	2F00	2008	#13069 MOULAND, S.	Yes	<u>Yes</u>		-	-
210470859	Mental health act	2021/08/04 18:16	Complete - solved (non-criminal)	2021/08/31	2F00	2008	#13069 MOULAND, S.	Yes	<u>Yes</u>		-	-
210471803	Attempt or threat of suicide	2021/08/04 22:15	Complete - solved (non-criminal)	2021/08/05	2F00	2008	#11726 WALSH, M.	Yes	Yes		21:30	02:10
210475052	Mental health act	2021/08/05 15:38	Complete - solved (non-criminal)	2021/09/01	2F00	2008	#13069 MOULAND, S.	Yes	<u>Yes</u>	***************************************	-	-
210476177	Mental health act	2021/08/05 19:46	Complete - solved (non-criminal)	2021/09/08	2F00	2008	#13069 MOULAND, S.	Yes	<u>Yes</u>		-	-
210476719	Possess stolen property	2021/08/05 21:54	Cleared by charge (includes charges recommended)	2021/08/06	2F00	2008	#15000 SPEAKMAN, F.	No			-	-
		2021/08/06										

Calls for service January February	2016 1,040 1,	2017 936 1.	2018 1,237 1.	2019 1,265 1		1,142
ry March	1,093 1,132	1,053 1,398	1,292 1,414	1,228 1,463		
April	1,231	1,436	1,490	1,753	1,387	
May	1,181	1,396	1,522	1,832	1,672	1,550
June	1,243	1,516	1,432	1,862	1,408	1,504
July	1,354	1,573	1,576	1,697	1,658	1,653
August	1,250	1,495	1,471	1,847	1,324	1,743
September						
October						
November December						
December			,			
Total	9,524	10,803	11,434	12,947	11,134	11,520

2021	2020	2019	2018	2017	2016	Sexual Assaults
1	3	6	3	2	5	January
3	10	4	3	4	1	February
1	3	3	5	5	2	March
5	5	3	3	10	4	April
3	5 4	C	6	6	6	May
		,-	-			June
5	5	5		51	4	July
6	ω	2	5	ω	ω	August
8	5	4	ω	7	3	September
						October
,	3					November
						December
32	38	27	28	42	28	Total

						Assaults
2021	2020	2019	2018	2017	2016	
19	17	26	28	33	18	January
21	17	25	24	21	20	February
16	23	20	31	34	30	March
27	21	41	31	37	21	April
32	27	22	36	28	24	May
30	30	33	20	32	14	June
28	56	31	29	29	22	July
33	22	35	32	39	28	August
						September
						October
						November December
						December
206	213	233	231	253	177	Total

					decuel
2020	2019	2018	2017	2016	Robbery
0	2	0	2	0	January
0	0	3	1	0	February
3	1	4	2	0	March
0	1	4	2	0	April
0	0	2	1	1	May
ω	0	0	1	1	June
1	0	2	1	ω	July
1	2	₽	_ω	0	August
					September
					October
	-				November
					December
8	6	16	13	5	Total

Kenora OPP Historical Data 2016-2021

2021	2020	2019	2018	2017	2016	Break and Enter	2021
7	6	8	ω	4	20	January	0
6	4	8	4	3	4	February	0
8	4	8	4	3	1	March	0
8	11	13	4	6	2	April	0
6	11	13	. 4	6	2	May	1
	19	10	-			June	
8		0	7	9 10	3	July	
9 1	10 1	5 1	6 1	0	5 1	August	0
15	11	14	14	8	10	September	3
						October	
						November	
						November December	
67	76	79	46	49	47	Total	4

Theft Under	2016	2017	2018	2019	2020	2021
January	20	4	38	45	35	38
February	23	17	28	22	26	23
March	18	15	50	38	17	31
April	10	23	46	24	17	29
May	27	31	53	45	26	35
June	26	32	52	47	27	41
July	29	34	48	32	52	7
August	40	23	51	46	18	43
September						
October						
September October November December				s.		
December						
Total	193	179	366	299	218	247

2021	2020	2019	2018	2017	2016	Fraud
5	12	10	· ∞	2	4	January
4	12	6	12	5	5	February
9	1	8	15	5	6	March
0	ω	26	14	8	5	April
7	8	6		9	7	May
7	13	7	9	8	4	June
4	11	7	17	12	1	July
1	10	14	13	57	. 1	August
-)	_		<u> </u>		September
		100				October
						November
	ų.					November December
40	70	84	96	54	33	Total

Kenora OPP Historical Data 2016-2021

Mischief	2016	2017	2018	2019	2020	2021
January	10	4	14	7	8	16
February	10	8	8	14	9	10
March	8	12	7	11	12	8
April	10	12	7	14	16	16
May	19	17	20	23	14	16
June	20	21	28	26	22	25
July	16	27	22	30	20	33
August	21	20	19	25	20	31
September						
October						
October November December						
December						
Total	114	121	125	150	121	155

2021 29	2020 36	2019 76	2018 80	2017 24	2016 42	Highway Traffic Act January February
40 62	52 47	42 74	90 148	33 37	33 69	ary March
71	123	108	122	43	44	April May
*	46 46	51 51	141 75	62 46	76 78	lay June
*	5 44	65	82	133	101	July
*	42	55	86	75	64	August September
						nber October
						November December
						December
202	436	522	824	453	507	lotal

				28671		Criminal Code Non-Traffic
2021	2020	2019	2018	2017	2016	Traffic
28	139	213	166	115	161	January
26	159	193	157	91	133	February
45	113	166	204	227	136	March
96	124	209	201	201	128	April
111	152	214	272	178	126	May
	135	190	122	173	119	June
	187	163	229	176	119	July
367	72	262	158	198	101	August
367 B month total						September October November December
						October
						November
						December
673	1,081	1,610	1,509	1,359	1,023	

202					22	23	15	60	21	27	22	12	2020
212					21	24	8	42	39	35	11	32	2019
379		J			32	27	29	83	65	65	46	32	2018
123					11	49	14	20	9	5	9	6	2017
156					34	48	23	21	12	6	1	11	2016
Total	December	November December	October	September	August	July	June	May	April	March	February	January	Traffic Related Speeding

Kenora OPP Historical Data 2016-2021

April May June July August Sep 4 10 2 5 3 11 5 4 10 6 12 14 3 3 2 6 7 8 4 3 3 5 10 1 1 9 3 6 7 8 4 3 6 3 6 7 8 4 3 6 7 6 7 6 7 7 7 7 7 7 8 8 7 8 8 7 8 8 7 8 8 7 8 8 7 8 </th <th>May June July August 4 10 2 5 3 11 5 4 10 6 12 14 3 3 2 6 7 8 4 3 5 10 1 1 9 0 10 * * 32 * 32</th> <th>May June July August 4 10 2 5 3 11 5 4 10 6 12 14 3 3 2 6 7 8 4 3 5 10 1 1 9 0 10 * * *32</th> <th>May June July Augus 4 10 2 5 11 5 4 10 12 14 3 3 6 7 8 4 5 10 1 1 0 10 * *</th>	May June July August 4 10 2 5 3 11 5 4 10 6 12 14 3 3 2 6 7 8 4 3 5 10 1 1 9 0 10 * * 32 * 32	May June July August 4 10 2 5 3 11 5 4 10 6 12 14 3 3 2 6 7 8 4 3 5 10 1 1 9 0 10 * * *32	May June July Augus 4 10 2 5 11 5 4 10 12 14 3 3 6 7 8 4 5 10 1 1 0 10 * *
June July August 2 5 3 4 10 6 3 3 3 2 8 4 3 1 1 1 9	June July August 2 5 3 4 10 6 3 3 2 4 4 3 4 4 3 5 4 3 6 4 3 7 4 3 8 4 3 9 4 3 1 1 9 1 1 1 2 4 3 3 4 3 4 4 3 5 6 6 6 7 6 7 7 7 8 7 7 9 8 7 1 1 1 1 1 1 1 1 1 1 1 1 1 1 1 1 1 1 1 1 1 1 1 1 1 1 1 1 1 1 2 1 1 3 1 1 4 1 1	June July August 2 5 3 4 10 6 3 3 2 4 4 3 4 4 3 1 1 9 * * *	June July August 2 5 3 4 10 6 3 3 2 4 4 3 4 4 3 5 4 3 6 4 3 7 4 3 8 4 3 9 4 3 1 1 9 1 1 1 2 4 3 3 4 3 4 4 3 5 6 6 6 7 6 7 7 7 8 7 7 9 8 7 1 1 1 1 1 1 1 1 1 1 1 1 1 1 1 1 1 1 1 1 1 1 1 1 1 1 1 1 1 1 2 1 1 3 1 1 4 1 1
August 3 10 6 3 1 4 3 4 3 4 3 4 3 7 3	August 3 10 6 3 1 4 3 4 3 4 3 4 3 7 3	August 5 3 10 6 3 4 4 3 4 3 4 3 4 3 4 3 4 3 4 3 4 3 4	August 5 3 10 6 3 2 4 3 4 3 4 3 4 3 4 3 7 3
August Sep 3 3 6 2 2 3 9 9 9 9 9 1 3 1 1 1 1 1 1 1 1 1 1 1 1	August September Oc 3 6 2 2 3 9 9 *34 § month total	August September October Noven September October Noven Representation of the september of	AugustSeptemberOctoberNovemberDecember3OctoberNovember6OctoberOctober2OctoberOctober3OctoberOctober3OctoberOctober3OctoberOctober4OctoberOctober4OctoberOctober5OctoberOctober6OctoberOctober7OctoberOctober8OctoberOctober9OctoberOctober8OctoberOctober9OctoberOctober8OctoberOctober9OctoberOctober8OctoberOctober9OctoberOctober8OctoberOctober9OctoberOctober9OctoberOctober9OctoberOctober9OctoberOctober9OctoberOctober9OctoberOctober9OctoberOctober9OctoberOctober9OctoberOctober9OctoberOctober9OctoberOctober9OctoberOctober9OctoberOctober9OctoberOctober9OctoberOctober9OctoberOctober9OctoberOctober9OctoberOctober <t< td=""></t<>
	nth total	October Noven	November December

	2020 647	2019 445	2018 532	2017 1,551	2016 1,925	General Patrol Hours January
733 688	737	.5 327	2 443	1 1,538	5 1,789	February
736	744	341	549	934	1,839	March
563	720	368	455	1,686	1,843	April
544	467	334	335	1,525	1,645	May
418	467	293	390	1,320	1,547	June
483	474	388	352	1,071	1,320	July
376	468	405	325	1,068	1,560	August
				1		September
				0		October
						November December
						December
4,541	4,724	2,901	3,381	10,693	13,468	Total

						Foot Patrol Hours
2021	2020	2019	2018	2017	2016	S,
80	73	47	60	62	150	January
36	94	38	38	87	140	February
83	80	37	43	49	107	March
82	82	65	57	64	127	April
92	177	135	39	83	120	May
140	212	177	55	145	125	June
230	158	196	57	42	145	July
155	168	102	98	115	94	August
						September
						October
						September October November December
						December
898	1,044	797	447	262	1,008	Total